SIEMENS

Data sheet 3RW3013-1BB14



SIRIUS soft starter S00 3.6 A, 1.5 kW/400 V, 40 $^{\circ}\text{C}$ 200-480 V AC, 110-230 V AC/DC Screw terminals

General technical data			
product brand name		SIRIUS	
product feature			
 integrated bypass contact system 		Yes	
thyristors		Yes	
product function			
 intrinsic device protection 		No	
 motor overload protection 		No	
 evaluation of thermistor motor protection 		No	
 external reset 		No	
 adjustable current limitation 		No	
inside-delta circuit		No	
product component motor brake output		No	
insulation voltage rated value	V	600	
degree of pollution		3, acc. to IEC 60947-4-2	
reference code acc. to DIN EN 61346-2		Q	
reference code acc. to DIN 40719 extended according to IEC 204-2 acc. to IEC 750		G	
Power Electronics			
product designation		Soft starter	
operational current			
 at 40 °C rated value 	Α	3.6	
 at 50 °C rated value 	Α	3.3	
at 60 °C rated value	A	3	
yielded mechanical performance for 3-phase motors			
● at 230 V			
 at standard circuit at 40 °C rated value 	W	750	
● at 400 V			
— at standard circuit at 40 °C rated value	W	1 500	
yielded mechanical performance [hp] for 3-phase AC motor at 200/208 V at standard circuit at 50 °C rated value	hp	0.5	
operating frequency rated value	Hz	50 60	
relative negative tolerance of the operating frequency	%	-10	
relative positive tolerance of the operating frequency	%	10	
operating voltage at standard circuit rated value	V	200 480	
relative negative tolerance of the operating voltage at standard circuit	%	-15	
relative positive tolerance of the operating voltage at	%	10	

etandard circuit		
standard circuit minimum load [%]	- %	10
continuous operating current [% of le] at 40 °C	- % %	115
power loss [W] at operational current at 40 °C during	- % W	0.25
operation typical	VV	0.20
Control circuit/ Control		
type of voltage of the control supply voltage		AC/DC
control supply voltage frequency 1 rated value	Hz	50
control supply voltage frequency 2 rated value	Hz	60
relative negative tolerance of the control supply voltage frequency	%	-10
relative positive tolerance of the control supply voltage frequency	%	10
control supply voltage 1 at AC at 50 Hz	V	110 230
control supply voltage 1 at AC at 60 Hz	V	110 230
relative negative tolerance of the control supply voltage at AC at 50 Hz	%	-20
relative positive tolerance of the control supply voltage at AC at 50 Hz	%	20
relative negative tolerance of the control supply voltage at AC at 60 Hz	%	-20
relative positive tolerance of the control supply voltage at AC at 60 Hz	%	20
control supply voltage 1 at DC	V	110 230
relative negative tolerance of the control supply voltage at DC	%	-20
relative positive tolerance of the control supply voltage at DC	%	20
display version for fault signal		red
Mechanical data		
size of engine control device		S00
width	mm	45
height	- mm	95
depth	mm	150
fastening method		screw and snap-on mounting
mounting position		With vertical mounting surface +/-10° rotatable, with vertical mounting surface +/- 10° tiltable to the front and back
required spacing with side-by-side mounting	-	
• upwards	mm	60
at the side	mm	15
downwards	mm	40
wire length maximum	m	300
number of poles for main current circuit		3
Connections/ Terminals		
type of electrical connection		
 for main current circuit 		screw-type terminals
for auxiliary and control circuit	_	screw-type terminals
number of NC contacts for auxiliary contacts	_	0
number of NO contacts for auxiliary contacts		1
number of CO contacts for auxiliary contacts	_	0
type of connectable conductor cross-sections for main contacts for box terminal using the front clamping point		
• solid		2x (1 2.5 mm²), 2x (2.5 6 mm²)
• finely stranded with core end processing		2x (1 2.5 mm²), 2x (2.5 6 mm²)
type of connectable conductor cross-sections at AWG cables for main contacts for box terminal		
 using the front clamping point 		2x (16 10)
type of connectable conductor cross-sections for auxiliary contacts		
• solid		2x (0.25 2.5 mm²)
		,

 finely stranded with core end processing 		2x (0.25 1.5 mm²)
type of connectable conductor cross-sections at AWG cables		
 for auxiliary contacts 		2x (20 14)
 for auxiliary contacts finely stranded with core end processing 		2x (20 16)
Ambient conditions		
installation altitude at height above sea level	m	5 000
environmental category		
 during transport acc. to IEC 60721 		2K2, 2C1, 2S1, 2M2 (max. fall height 0.3 m)
 during storage acc. to IEC 60721 		1K6 (only occasional condensation), 1C2 (no salt mist), 1S2 (sand must not get inside the devices), 1M4
 during operation acc. to IEC 60721 		3K6 (no formation of ice, no condensation), 3C3 (no salt mist), 3S2 (sand must not get into the devices), 3M6
ambient temperature		
 during operation 	°C	-25 +60
during storage	°C	-40 +80
derating temperature	°C	40
protection class IP on the front acc. to IEC 60529		IP20
touch protection on the front acc. to IEC 60529		finger-safe, for vertical contact from the front
Certificates/ approvals		

General Product Approval

EMC

Declaration of Conformity













Declaration of Conformity	Test Certificates	other		
Miscellaneous	Type Test Certificates/Test Report	Confirmation	<u>Miscellaneous</u>	

UL/CSA ratings		
yielded mechanical performance [hp] for 3-phase AC motor		
• at 220/230 V		
 at standard circuit at 50 °C rated value 	hp	0.5
• at 460/480 V		
 at standard circuit at 50 °C rated value 	hp	1.5
contact rating of auxiliary contacts according to UL		B300 / R300
Further information		

Simulation Tool for Soft Starters (STS)

https://support.industry.siemens.com/cs/ww/en/view/101494917

Information- and Downloadcenter (Catalogs, Brochures,...)

https://www.siemens.com/ic10

Industry Mall (Online ordering system)

https://mall.industry.siemens.com/mall/en/en/Catalog/product?mlfb=3RW3013-1BB14

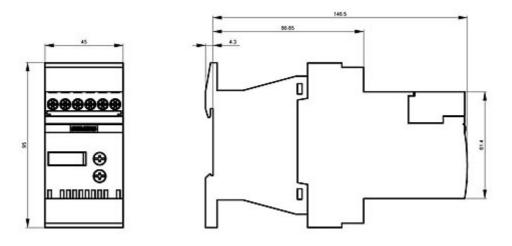
Cax online generator

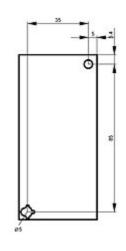
http://support.automation.siemens.com/WW/CAXorder/default.aspx?lang=en&mlfb=3RW3013-1BB14

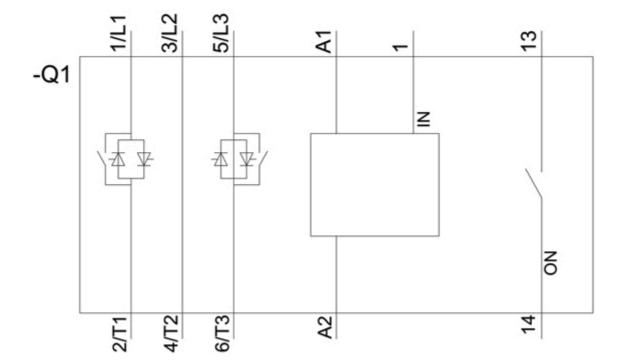
Service&Support (Manuals, Certificates, Characteristics, FAQs,...)

https://support.industry.siemens.com/cs/ww/en/ps/3RW3013-1BB14

 $Image\ database\ (product\ images,\ 2D\ dimension\ drawings,\ 3D\ models,\ device\ circuit\ diagrams,\ EPLAN\ macros,\ ...)$ http://www.automation.siemens.com/bilddb/cax_de.aspx?mlfb=3RW3013-1BB14&lang=en







last modified: 12/15/2020 🖸